

HOW TO GET NOZZLE CLEANER PART NAME







PART NAME

EXAMPLE OF FULL PART NAME."NCAM-03-T-26-26-AR16"

1. Nozzle Cleaner Model #

5. Reamer Size

2. Type of Nozzle

4. Lower Roller Size Y

3. Upper Roller Size X

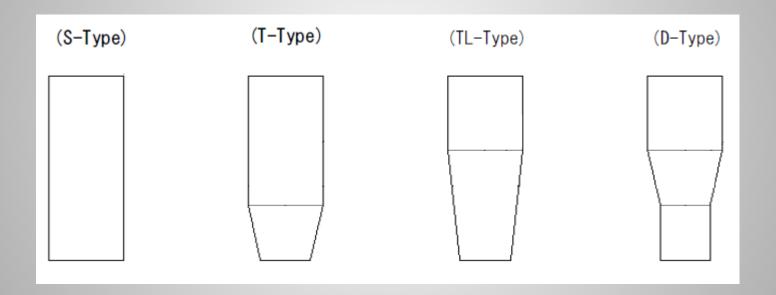
YOU WILL NEED TO FILL OUT

"NCAM-03-(TYPE OF NOZZLE)-(X ROLLER)-(Y ROLLER)-AR(REAMER SIZE)"



2. NOZZLE TYPE


Nozzle Type: S type, T type, TL type, D type

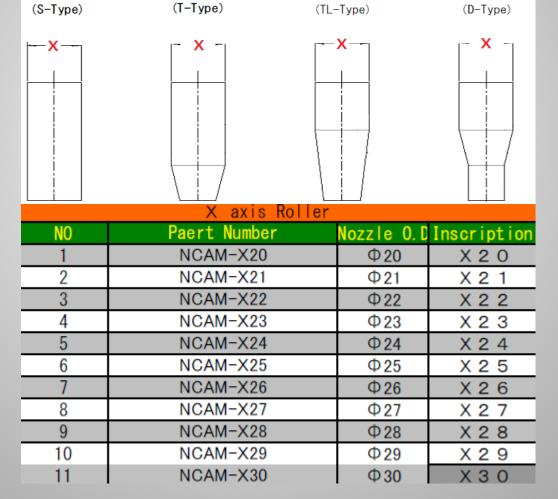




3. X ROLLER SIZE

Measure the "X" outer diameter of the nozzle as shown in the picture below




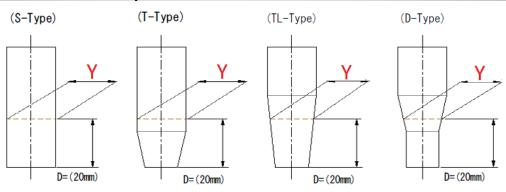




4. Y ROLLER SIZE

Measure the "Y" outer diameter of the nozzle as shown in the picture below





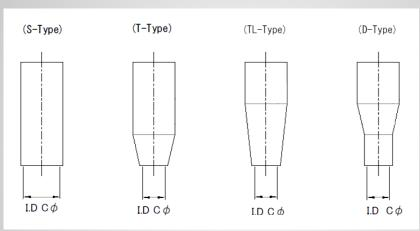
	Y axis Roller		
NO	Part Number	Nozzle O.D	Inscription
1	NCAM-Y15	Ф15	Y 1 5
2	NCAM-Y16	Ф16	Y 1 6
3	NCAM-Y17	Ф17	Y 1 7
4	NCAM-Y18	Ф18	Y 1 8
5	NCAM-Y19	Ф19	Y 1 9
6	NCAM-Y20	Ф20	Y 2 0
7	NCAM-Y21	Ф21	Y 2 1
8	NCAM-Y22	Ф22	Y 2 2
9	NCAM-Y23	Ф23	Y 2 3
10	NCAM-Y24	Ф24	Y 2 4
11	NCAM-Y25	Ф25	Y 2 5
12	NCAM-Y26	Ф26	Y 2 6
13	NCAM-Y27	Ф27	Y 2 7
14	NCAM-Y28	Ф28	Y 2 8



5. REAMER SIZE

Please measure I.D. of the nozzle as shown below





Please check the contact tip size and see if it will fit into reamer by checking "Reamer I.D"

Reamer						
Part Number	Nozzle I.D	Reamer O.D	Reamer I.D	Inscription		
NCAM-AR12	^ф 12	[¢] 10.4	^ф 9.2	AR12		
NCAM-AR13	^ф 13	^ф 11.4	^ф 9.4	AR13		
NCAM-AR14	^ф 14	^ф 12.4	^ф 10	AR14		
NCAM-AR15	[¢] 15	^ф 13.4	^ф 10	AR15		
NCAM-AR15.5	[¢] 15.5	^ф 14	^ф 11	AR15.5		
NCAM-AR16	^ф 16	[¢] 14.4	^ф 11	AR16		
NCAM-AR17	^ф 17	[¢] 15.4	^ф 12	AR17		
NCAM-AR18	^ф 18	[¢] 16.4	^ф 13	AR18		
NCAM-AR19	[¢] 19	[¢] 17.4	^ф 14	AR19		



Thank you for your time!!

Changer & Dresser Corp.

Tel: 256.832.4392

Fax: 256.832.4393

www.changer-dresser.com



